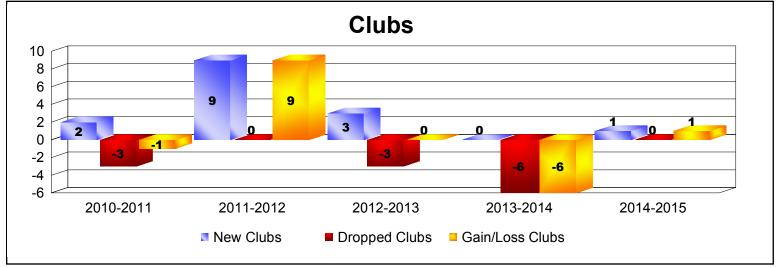
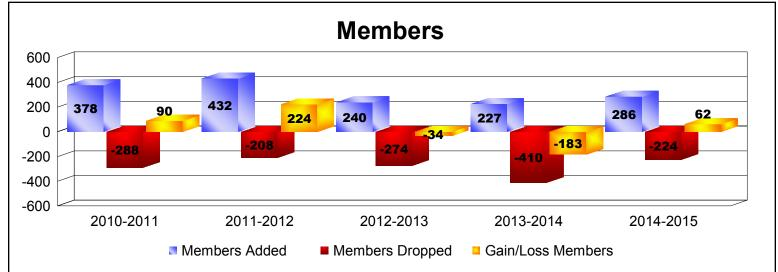
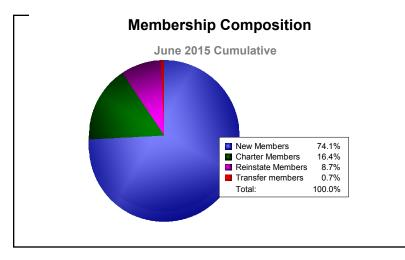
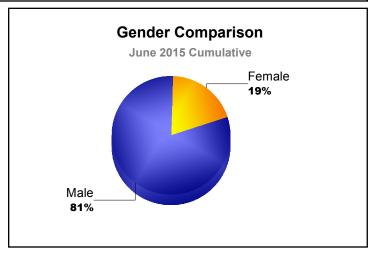
District 323D1 As of June 2015 Cumulative

Year	New Clubs	Dropped Clubs	Gain/ Loss Clubs	New Members	Charter Members	Reinstate Members	Transfer Members	Total Member Added	Total Members Dropped	Gain/ Loss Members
2010-2011	2	-3	-1	303	68	7	0	378	-288	90
2011-2012	9	0	9	198	200	34	0	432	-208	224
2012-2013	3	-3	0	153	78	9	0	240	-274	-34
2013-2014	0	-6	-6	166	20	40	1	227	-410	-183
2014-2015	1	0	1	212	47	25	2	286	-224	62
Average	3	-2	1	206	83	23	1	313	-281	32









MBR0065 Page 1 of 1 7/23/2015 9:09:48AM